Report Date: 19 May 2021 Measurement Date: Mon, 2020 Mar 9 23:28 Clinician Name: John Terry



FIRST NAME	LAST NAME	DOB	SEX	MRN
Jane	Doe	01 Nov 1968	Female	0000

Body Composition Analysis

Total Body Water (TBW)	LITERS	% WEIGHT							BASELINE
		,,,,,,,,,,,,,,,,,,,,,,,,,,,,,,,,,,,,,,,				47.9			
Current	27.4	47.9							
Change from Previous	-0.9	-0.9				•			
Baseline	28.2	48.2	30.9%	36.8%	42.7%	48.6%	54.5%	60.4%	66.3%
Change from Baseline	-0.8	-0.3	-3SD	-2SD	-1SD	MEAN	1SD	2SD	3SD

Extracellular Fluid (ECF)	LITERS	% TBW						_	BAS
()		,,,,,,,,,,,,,,,,,,,,,,,,,,,,,,,,,,,,,,,					46.7		
Current	12.8	46.7							
Change from Previous	0.0	1.5					•		
Baseline	13.2	46.7	39.8%	41.5%	43.2%	44.9%	46.6%	48.3%	
Change from Baseline	-0.4	0.0	-3SD	-2SD	-1SD	MEAN	1SD	2SD	

Intracellular Fluid (ICF)	LITERS	% TBW			53.3			_	BASELINE
Current Change from Previous	14.6 -0.9	53.3 -1.5							
Baseline Change from Baseline	15.0 -0.4	53.3 0.0	50.0% -3SD	51.7% -2SD	53.4% -1SD	55.1% MEAN	56.8% 1SD	58.5% 2SD	60.2% 3SD

Hy-Dex		LESS HYDRATED — BASE -11.9								
Current	-11.9			_						
Change from Previous	0.0				•					
Baseline	-6.1	-75.0	-50.0	-25.0	0.0	25.0	50.0	75.0		
Change from Baseline	-5.8	-3SD	-2SD	-1SD	MEAN	1SD	2SD	3SD		

Hy-Dex is a bi-directional scale that displays a person's fluid status as compared to a dataset from an average population. Hy-Dex is only intended for use with healthy patients and should not be used to diagnose or treat a medical condition.

Skeletal Muscle Mass (SMM)	kg	% WEIGHT				20 0			BASELINE
Current	16.0	28.0		_		28.0			
Change from Previous	-0.3	-0.1				•			
Baseline	16.6	28.3	15.9%	20.3%	24.7%	29.1%	33.5%	37.9%	42.3%
Change from Baseline	-0.6	-0.3	-3SD	-2SD	-1SD	MEAN	1SD	2SD	3SD

Fat Mass (FM)	kg	% WEIGHT	🔵 Very Lean 🔵 Lean 🌑 Good 🥚	Fair 🛑 High	Very High	— в	BASELINE
		,,, ,,,,,,,,,,,,,,,,,,,,,,,,,,,,,,,,,,				34.6	
Current	19.8	34.6					
Change from Previous	0.4	1.3				•	
Baseline	20.0	34.2	0% 19.1%	23.6% 27	.6% 30.8%	35.0%	40.0%
Change from Baseline	-0.2	0.4					

www.impedimed.com

© 2021 All rights reserved. ImpediMed Limited Generated with SFT-025 MySOZO v4.0.0 page PM-528-US Rev A

Date:

impedimed[®]

Report Date: 19 May 2021 Measurement Date: Mon, 2020 Mar 9 23:28 Clinician Name: John Terry



FIRST NAME	LAST NAME	DOB	SEX	MRN
Jane	Doe	01 Nov 1968	Female	0000

Body Composition Analysis

Fat Free Mass (FFM)	kg	% WEIGHT	65.4	- BASELINE
Current	37.4	65.4	00.4	
Change from Previous	-1.3	-1.3		
Baseline	38.5	65.8	60.0% 65.0% 69.2% 72.4% 76.4% 80.9%	95.0%
Change from Baseline	-1.1	-0.4		

Protein & Minerals	kg	% WEIGHT		17.5			- BASELINE
Current	10.0	17.5		17.5			
Change from Previous	-0.4	-0.4		•			
Baseline	10.3	17.6	0.0%	25.0%	50.0%	75.0%	100.0%
Change from Baseline	-0.3	-0.1					

Body Mass Index (BMI)	kg/m²		Underweight Healthy Overweight Obese 22.3					
Current Change from Previous	22.3 -0.4			•				
Baseline Change from Baseline	22.9 -0.6	10.0	18.5	25.0	30.0	40.0		

Phase Angle	DEGREES		4.3				—	BASELINE
Current	4.3		1.0					
Change from Previous	-0.2		•					
Baseline	4.3	3.7°	4.4°	5.1°	5.7°	6.4°	7.1°	7.8°
Change from Baseline	0.0	-3SD	-2SD	-1SD	MEAN	1SD	2SD	3SD

Basal Metabolic Rate (BMR)	CALS/DAY	
Current	1155.5	
Change from Previous	-14.1	
Baseline	1179.3	
Change from Baseline	-23.8	

Weight	kg	
Current	57.2	
Change from Previous	-0.9	
Baseline	58.5	
Change from Baseline	-1.3	

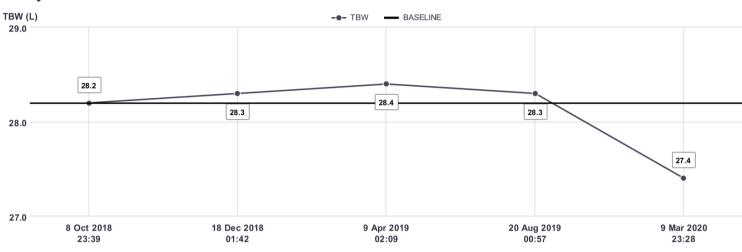
Report Date: 19 May 2021 Measurement Date: Mon, 2020 Mar 9 23:28 Clinician Name: John Terry



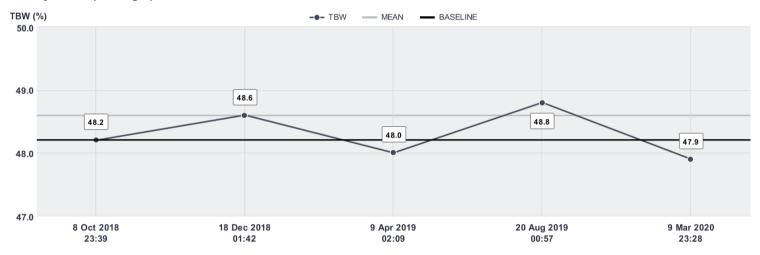
FIRST NAME	LAST NAME	DOB	SEX	MRN
Jane	Doe	01 Nov 1968	Female	0000

Body Composition Analysis





History - TBW (% Weight)



History - ECF



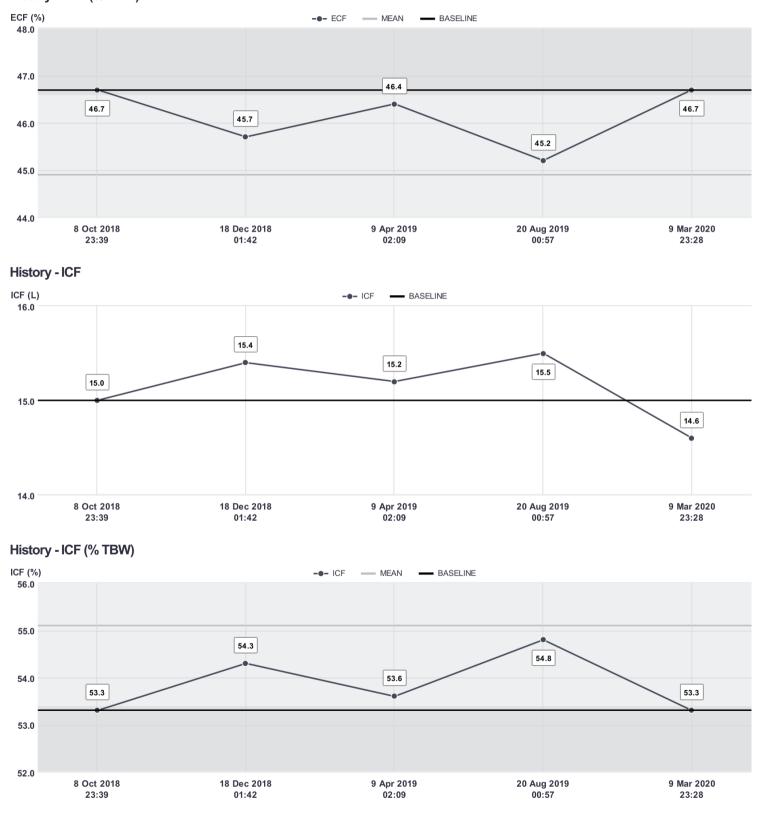
Report Date: 19 May 2021 Measurement Date: Mon, 2020 Mar 9 23:28 Clinician Name: John Terry



FIRST NAME	LAST NAME	DOB	SEX	MRN
Jane	Doe	01 Nov 1968	Female	0000

Body Composition Analysis

History - ECF (% TBW)



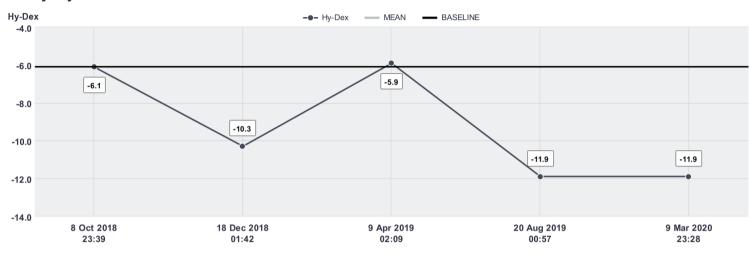
Report Date: 19 May 2021 Measurement Date: Mon, 2020 Mar 9 23:28 Clinician Name: John Terry



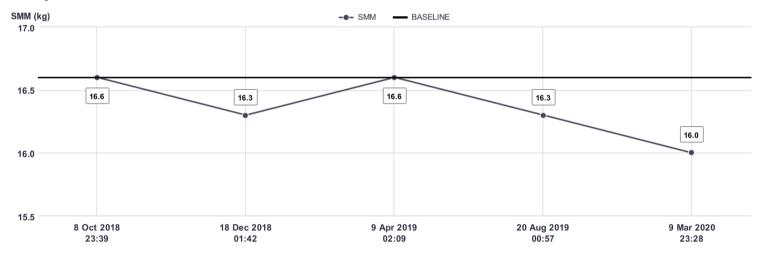
FIRST NAME	LAST NAME	DOB	SEX	MRN
Jane	Doe	01 Nov 1968	Female	0000

Body Composition Analysis

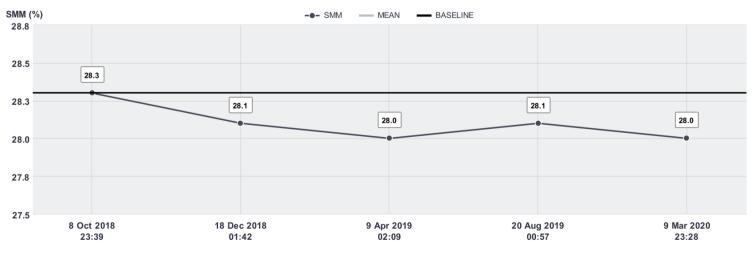
History - Hy-Dex



History - SMM



History - SMM (% Weight)



Report Date: 19 May 2021 Measurement Date: Mon, 2020 Mar 9 23:28 Clinician Name: John Terry



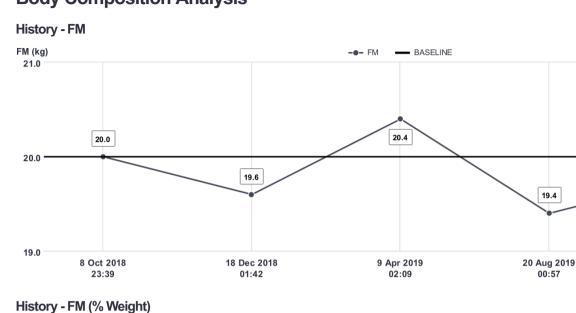
19.8

9 Mar 2020

23:28

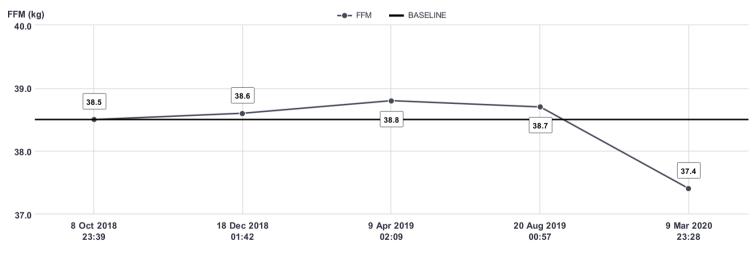
FIRST NAME	LAST NAME	DOB	SEX	MRN
Jane	Doe	01 Nov 1968	Female	0000

Body Composition Analysis





History - FFM



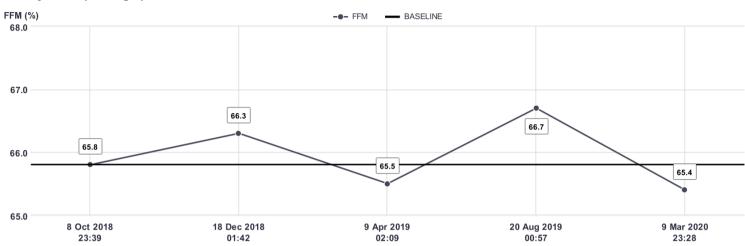
Report Date: 19 May 2021 Measurement Date: Mon, 2020 Mar 9 23:28 Clinician Name: John Terry



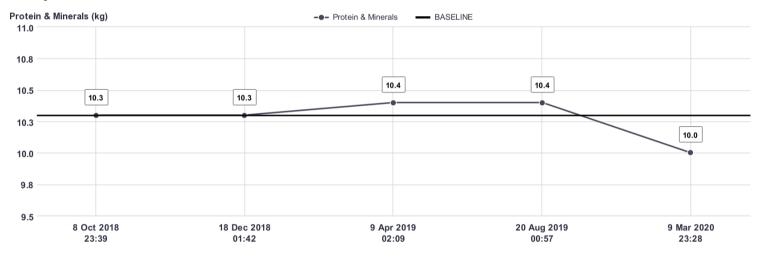
FIRST NAME	LAST NAME	DOB	SEX	MRN
Jane	Doe	01 Nov 1968	Female	0000

Body Composition Analysis

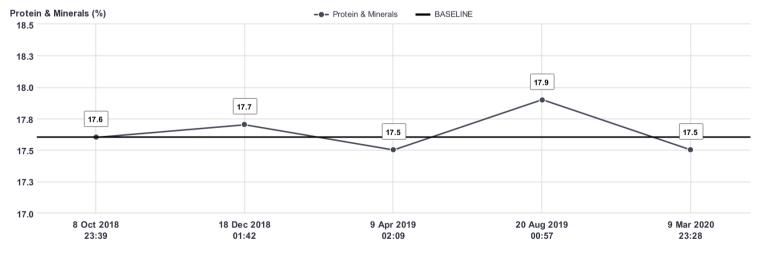
History - FFM (% Weight)



History - Protein & Minerals



History - Protein & Minerals (% Weight)



Report Date: 19 May 2021 Measurement Date: Mon, 2020 Mar 9 23:28 Clinician Name: John Terry



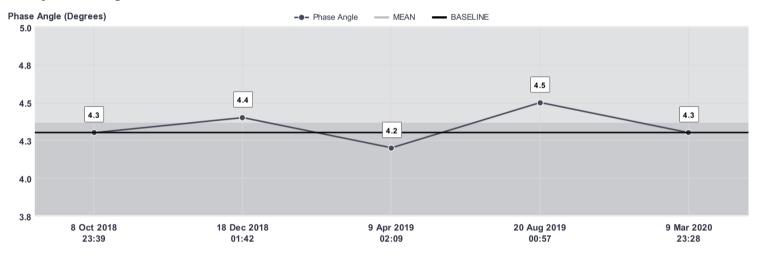
FIRST NAME	LAST NAME	DOB	SEX	MRN
Jane	Doe	01 Nov 1968	Female	0000

Body Composition Analysis

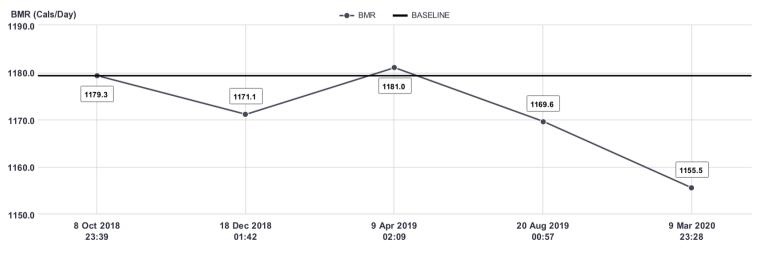
History - BMI



History - Phase Angle



History - BMR



Report Date: 19 May 2021 Measurement Date: Mon, 2020 Mar 9 23:28 Clinician Name: John Terry



FIRST NAME	LAST NAME	DOB	SEX	MRN
Jane	Doe	01 Nov 1968	Female	0000

Body Composition Analysis

History - Weight

